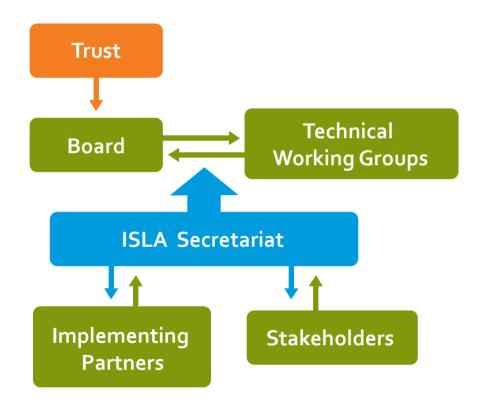
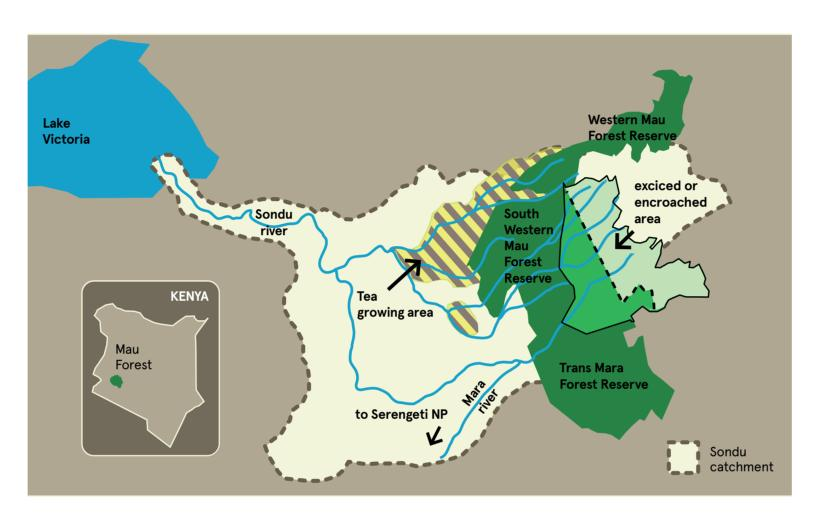


ISLA KENYA GOVERNANCE STRUCTURE



1. ISLA PROGRAM SCOPE



OUR PARTNERS

Private sector partners: Unilever, James Finlay (K) Ltd, Kenya Tea Development Agency, Safaricom Foundation, KENGEN, Timber Manufacturers Association

National government agencies: Kenya Forest Service, Kenya Wildlife Service, Water Resources Management Authority, Nyayo Tea Zones Development, Kenya Water Towers Agency

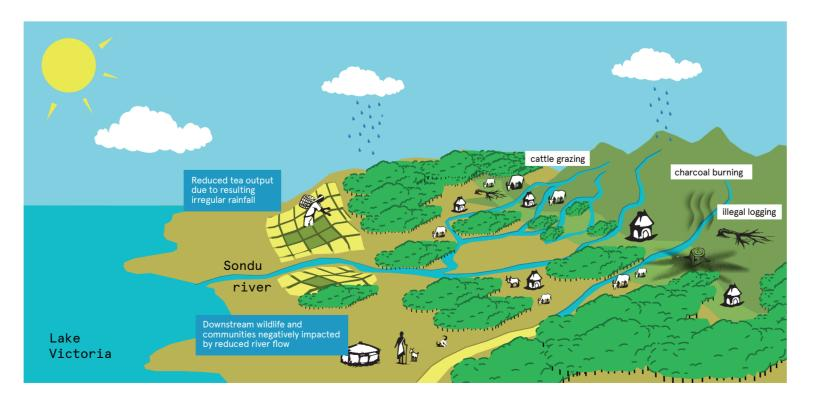
Local governments: Kericho County, Bomet County and Nakuru County

Ministries: Ministry of Environment and Natural Resources, Ministry Water and Irrigation

Civil Society: Community Forest Associations, Water **Resource Users Associations**

International partners: IDH, GIZ, Rhino Ark, CIFOR, the Dutch Ministry of Foreign Affairs

3.ROOT CAUSES OF DEFORESTATION AND FOREST DEGRADATION



FLOURISHING FUTURE





Economic value of the Mau forest complex as a whole: USD 1,2 billion (2009)

WATER SOURCE

10 million people depend on the Mau Forest Complex for its rivers

>10% (85 megawatts) of national hydropower generated along Sondu River basin of the South West Mau. Potential to double this capacity.

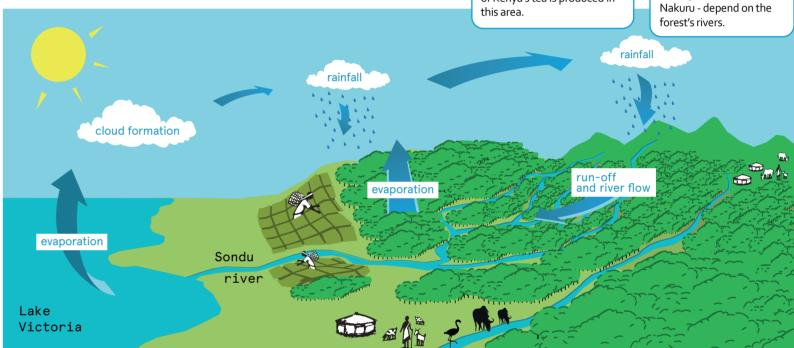
4 ENERGY

AGRICULTURE

High level of rainfall evenly distributed throughout the year and fertile soils mean agricultural activity thrives, feeding the local population. This is also ideal for tea production and a large portion of Kenya's tea is produced in

WILDLIFE

Wildlife depends on the forest and its rivers, including wildebeests, flamingos, lions, rhinos and others. Wildlife reserves including the Maasai Mara, the Serengeti and Lake Nakuru - depend on the forest's rivers.



4. TARGETING THE ROOT CAUSES AT THE NORTH EASTERN BOUNDARY

